PO302W 30-INCH DOUBLE BUILT-IN OVEN PROFESSIONAL SERIES







FEATURES & BENEFITS

- Specially crafted gray glass on stainless steel for a luxurious look and finish
- Designed for flexibility—standard or flush installation into kitchen cabinets
- SoftClose® door ensures ultra smooth closing of the oven door
- Full Access® telescopic rack
- Fast 2-hour self clean mode
- Fast preheat (around 7 minutes)

ACCESSORIES (INCLUDED)

Upper Cavity: 1 Telescopic and 2 Standard Oven Racks, Meat Probe, Broil Pan; Lower Cavity: 1 Telescopic and 2 Standard Oven Racks

ACCESSORIES (OPTIONAL)



SDCLNRCK30 30-Inch Oven Self-clean Standard Rack

GENERAL PROPERTIES

Heating Modes - Upper Cavity

(13) Bake, Broil, Roast, Convection Bake, Convection Broil, Convection Roast, Proof, Warm, Pizza, True Convection, Dehydrate, Speed Convection, Slow Roast

Heating Modes – Lower Cavity

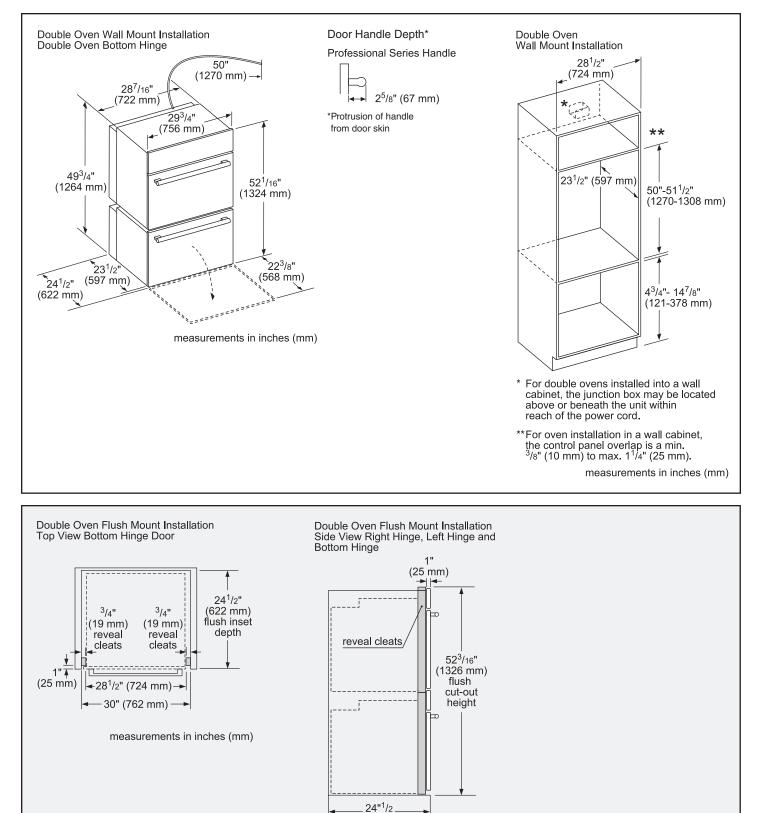
(13) Bake, Broil, Roast, Convection Bake, Convection Broil, Convection Roast, Proof, Warm, Pizza, True Convection, Dehydrate, Speed Convection, Slow Roast

Sabbath		Yes
Cleaning Type	Upper Cavity Lower Cavity	Easy Clean, Self Clean Easy Clean, Self Clean
Telescopic Rack(s)		2
Illumination Type	Upper Cavity Lower Cavity	Halogen Halogen
Interior Lights	Upper Cavity Lower Cavity	2 2
Home Connect (Wi-Fi Enabled)		Yes
OVEN PERFORMANCE		
Bake / Broil Element	Upper Cavity Lower Cavity	2,400 / 3,800 W 2,400 / 3,800 W
Convection Element	Upper Cavity Lower Cavity	2,000 W 2,000 W
TECHNICAL DETAILS		
Watts		9,200 W
Circuit Breaker		40 A
Volts		240 / 208 V
Frequency		60 Hz
Power Cord Length		60"
Plug Туре		Fixed Connection, No Plug
Conduit		60" 4-Wire
Energy Source		Electric
DIMENSIONS & WEIGHT		
Overall Appliance Dimensions (HxWxD)		52 1/16 " x 29 3/4 " x 24 1/2 "
Trim Overlaps (Top – Sides – Bottom)		3/8 " to 2" - 9/16" - 0"
Required Cutout Size (HxWxD) – Standard		50"-51 1/2 " x 28 1/2 " x 23 1/2 "
Required Cutout Size (HxWxD) – Flush		52 3 /16" x 30" x 24 1 /2"
Oven Cavity Size	Upper Cavity Lower Cavity	4.5 cu. ft. 4.5 cu. ft.
Overall Oven Interior Dimensions (HxWxD)		17 3/4 " × 24" × 17 7/8 "
Usable Oven Interior Dimensions (HxWxD)		13 1/2 " x 21 5/8 " x 16 1/4 "
Net Weight		323 lbs
WARRANTY		
Limited Warranty Parts and Labor		2 Year

PO302W 30-INCH DOUBLE BUILT-IN OVEN PROFESSIONAL SERIES

Thermador

30-INCH DOUBLE OVEN



Page 2 of 3

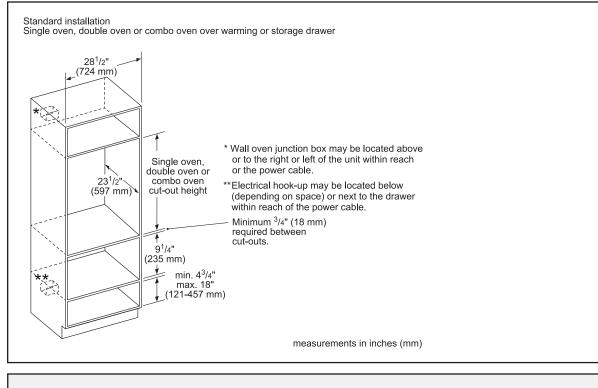
(622 mm)

measurements in inches (mm)

PO302W 30-INCH DOUBLE BUILT-IN OVEN PROFESSIONAL SERIES

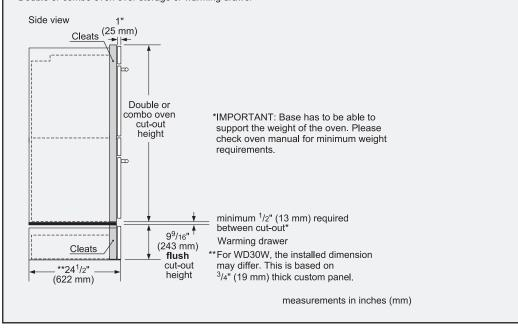
Thermador

INSTALLATION DETAILS



Flush installation

Double or combo oven over storage or warming drawer



These warranties give you specific legal rights and you may have other rights that vary from state to state. Full warranty and limited warranty from date of installation. For complete warranty details, refer to your Use & Care manual, or ask your dealer.

Specifications are for planning purposes only. Refer to installation instructions and consult your countertop supplier prior to making counter opening. Consult with a heating and ventilation engineer for your specific ventilation requirements. For the most detailed information, refer to installation instructions accompanying product or write to Thermador indicating the model number. Specifications are correct at time of printing. Thermador reserves the right to change product specifications or design without notice. Some models are certified for use in Canada. Thermador is not responsible for products that are transported from the U.S. for use in Canada.

1 800 735 4328 | USA THERMADOR.COM | CANADA THERMADOR.CA | ©2020 BSH HOME APPLIANCES CORPORATION. ALL RIGHTS RESERVED.