## MED301RWS 30-INCH SINGLE BUILT-IN OVEN















### ALSO AVAILABLE:

MED301LWS - Left Side Opening Door

### **FEATURES & BENEFITS**

- Specially crafted gray glass on stainless steel for a luxurious look and finish
- Designed for flexibility—standard or flush installation into kitchen cabinets
- Ergonomically designed side opening door for better access to oven cavity
- Commercial style rotisserie with 12 pound capacity
- Multi-point Meat Probe to better capture temperature in roast and poultry
- Fast 2-hour self clean mode



### **GENERAL PROPERTIES**

Heating Modes

**Energy Source** 

(16) Bake, Broil, Max Broil, Roast, Convection Bake, Convection Broil, Max Convection Broil, Convection Roast, Proof, Warm, Pizza, True Convection, Dehydrate, Speed Convection, Slow Roast, Rotisserie

Sabbath	Yes
Cleaning Type	Self Clean / Easy Clean
Telescopic Rack(s)	3
Illumination Type	Halogen
Interior Lights	2
Home Connect (Wi-Fi Enabled)	Yes

OVEN PERFORMANCE		
Bake Element	2,400 W	
Broil Element	3,800 W / 1,000 W	

Electric

Convection Element	2,000 W	
TECHNICAL DETAILS		
Watts	6,400 W	
Circuit Breaker	30 A	
Volts	240 / 208 V	
Frequency	60 Hz	
Plug Type	Fixed Connection, No Plug	
Conduit	60" 4-Wire	

DIMENSIONS & WEIGHT	
Overall Appliance Dimensions (HxWxD)	29" x 29 <b>3/4</b> " x 24 <b>1/2</b> "
Trim Overlaps (Top – Sides – Bottom)	3/8" to 2" - 9/16" - 0"
Required Cutout Size (HxWxD) – Standard	27"-28 <b>5/8</b> " x 28 <b>1/2</b> " x 23 <b>1/2</b> "
Required Cutout Size (HxWxD) – Flush	29 1/8" x 30 3/4" x 24 1/2"
Oven Cavity Size	4.5 cu. ft.
Overall Oven Interior Dimensions (HxWxD)	17 <b>3/4</b> " × 24" × 17 <b>7/8</b> "
Usable Oven Interior Dimensions (HxWxD)	13 1/2" x 21 5/8" x 16 1/4"
Net Weight	188 lbs

### **ACCESSORIES (INCLUDED)**

3 Telescopic Racks, Multi-point Meat Probe, Max Broil Pan, Rotisserie

WARRANTY		
Limited Warranty Parts and Labor	2 Year	

### **ACCESSORIES (OPTIONAL)**



SDCLNRCK30 30-Inch Oven Self-clean Standard Rack

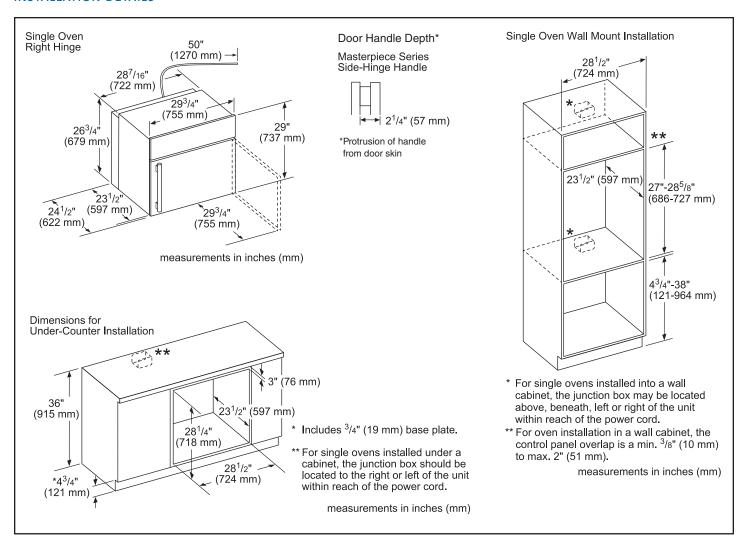
†To be fully ADA compliant, these units must be installed according to ADA guidelines. Please check current ADA requirements for guidance on installation.

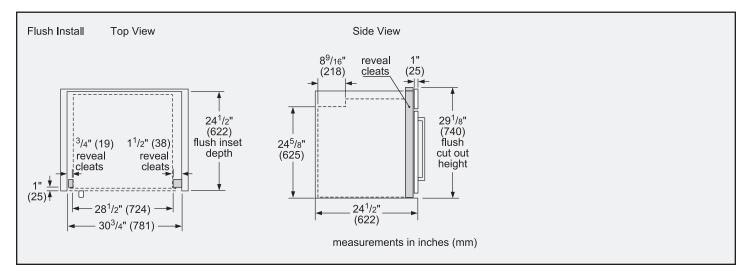
Page 1 of 4 09 / 20

# MED301RWS 30-INCH SINGLE BUILT-IN OVEN MASTERPIECE® SERIES, RIGHT SIDE OPENING DOOR



### **INSTALLATION DETAILS**





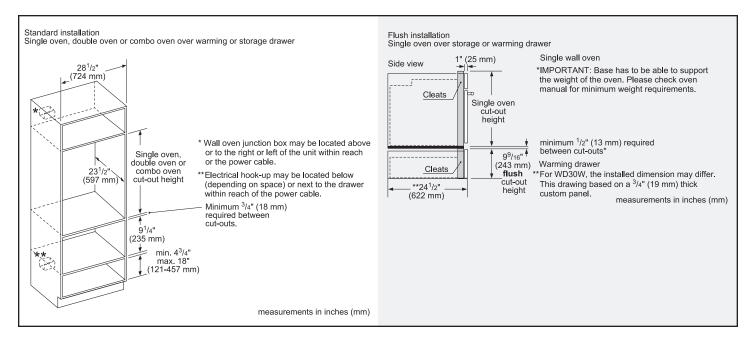
Page 2 of 4 09 / 20

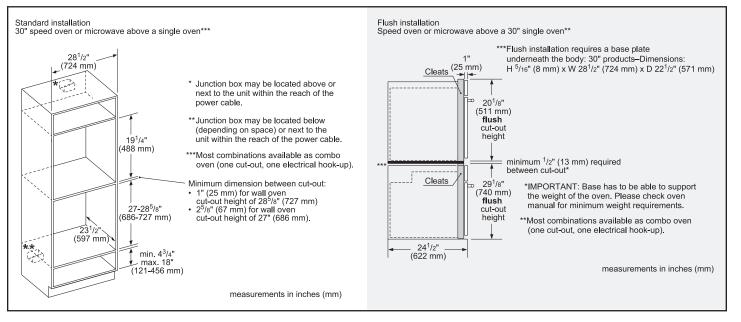
# MED301RWS 30-INCH SINGLE BUILT-IN OVEN





### **INSTALLATION DETAILS**



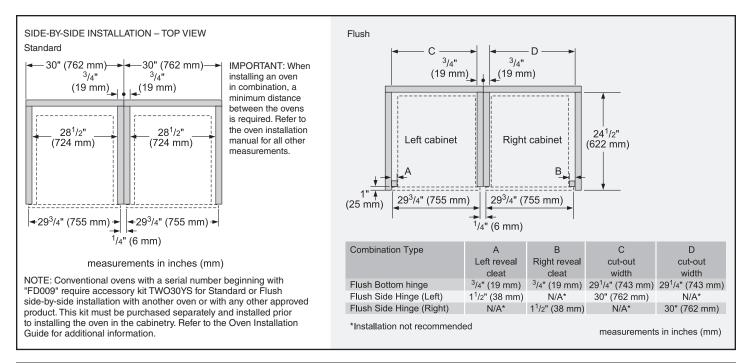


Page 3 of 4 09 / 20





### **INSTALLATION DETAILS**

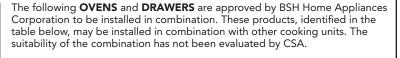


### THERMADOR SIDE-BY-SIDE BUILT-IN OVEN COMBINATION GUIDE

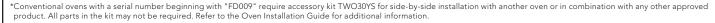
in combination and the installation has been certified by CSA. This guide is only effective with the use of the Thermador built-in oven side-by-side accessory kit TWO30YS. The built-in oven side-by-side accessory kit is required for approved installation.

The following **OVENS** are approved to be installed side-by-side

BUILT-IN OVENS			
Conventional Ovens*	Steam Ovens		
ME301WS	MEDS301WS		
MED301WS	PODS301WS		
MED301LWS	MEDS301WS w/ SDS30WC		
MED301RWS	PODS301WS w/ SDS30WC		
PO301W			
POD301W			
POD301LW			
POD301RW			



BUILT-IN OVENS			
Conventional Ovens*	Steam Ovens	Microwave Ovens	Speed Ovens
ME301WS	MEDS301WS	MB30WS	MC30WS
MED301WS	PODS301WS	MB30WP	MC30WP
MED301LWS	MEDS301WS w/ SDS30WC	MB30WS w/ SD30WC	MC30WS w/ SD30WC
MED301RWS	PODS301WS w/ SDS30WC	MB30WP w/ SD30WC	MC30WP w/ SD30WC
PO301W		MB30WS w/ WD30WC	MC30WS w/ WD30WC
POD301W		MB30WP w/ WD30WC	MC30WP w/ WD30WC
POD301LW			
POD301RW			



These warranties give you specific legal rights and you may have other rights that vary from state to state. Limited warranty from date of purchase. For complete warranty details, refer to your Use & Care manual, or ask your dealer.

Specifications are for planning purposes only. Refer to installation instructions and consult your countertop supplier prior to making counter opening. Consult with a heating and ventilation engineer for your specific ventilation requirements. For the most detailed information, refer to installation instructions accompanying product or write to Thermador indicating the model number. Specifications are correct at time of printing. Thermador reserves the right to change product specifications or design without notice. Some models are certified for use in Canada Thermador is not responsible for products that are transported from the U.S. for use in Canada

18007354328 | USA THERMADOR.COM | CANADA THERMADOR.CA | @2020 BSH HOME APPLIANCES CORPORATION. ALL RIGHTS RESERVED.

Page 4 of 4 09 / 20