CL4250S/S

FEATURES

Legacy product image shown; actual product varies slightly.

Split Climate ™ intelligent cooling system revolutionizes Sub-Zero's already-superior preservation capabilities, keeping food even fresher for longer

 $\ensuremath{\mathsf{ClearSight}}\xspace^{\ensuremath{\mathsf{M}}\xspace}$ LED lighting system fully illuminates the interior and reduces shadows

Sleek stainless accents trim the interior, matching the sophistication of the exterior

Touch control panel is conveniently located for easy access at the tap of a finger

Night Mode optimizes the interior lighting based on the detected ambient light, reducing the brightness by 90% in dim environments

Lift the base of the flip-up dairy compartment to store taller items on the shelf below

Fresh-tasting, odorless, filtered ice ready on-demand and activate Max Ice Mode to temporarily increase ice production

Wi-Fi enabled features provide remote access from your mobile device

Stainless-steel exterior and tubular or pro handles to match other Sub-Zero, Wolf, and Cove products

Sub-Zero offers an industry-leading full two-year warranty on appliances, along with a full five-year sealed system warranty and a limited twelve-year sealed system warranty

ACCESSORIES

42" Stainless Steel Kickplate

45 3/16" Pro Handle

90° Door Stop

Air Purification Cartridge

Egg Container

Water Filter


Stainless Steel Kickplate

Accessories are available through an authorized dealer. For local dealer information, visit <u>subzero-wolf.com/locator</u>.



SUB*ZERO

HANDLE OPTIONS



PRODUCT DETAILS

REFRIGERATOR

- 5 glass refrigerator shelves (4 adjustable; 1 stationary)
- · 4 crisper drawers with removable dividers
- · 5 refrigerator door bins (3 adjustable; 2 stationary)
- · 1 flip-up dairy compartment
- · Air purification system
- · LED refrigerator and freezer lights

FREEZER

- · 4 freezer shelves (3 adjustable; 1 stationary)
- · 5 adjustable door bins
- 2 storage drawers
- · Ice drawer with automatic ice maker
- · Water filtration system

42" CLASSIC SIDE-BY-SIDE REFRIGERATOR/FREEZER

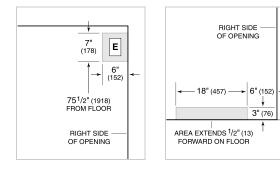
SUB*ZERO

PRODUCT SPECIFICATIONS

Model	CL4250S/S
Dimensions	42"W x 84"H x 24"D
Refrigerator Capacity	16.0 cu. ft.
Freezer Capacity	8.8 cu. ft.
Weight	620 lbs
Electrical Supply	115 VAC, 60 Hz
Electrical Service	15 amp dedicated circuit
Plumbing Supply	1/4" OD copper, braided stainless steel or PEX tubing
Plumbing Pressure	35–120 psi
Receptacle	3-prong grounding-type

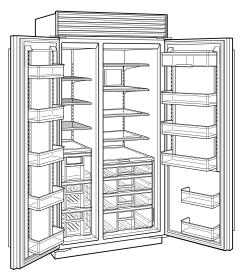
ELECTRICAL

PLUMBING



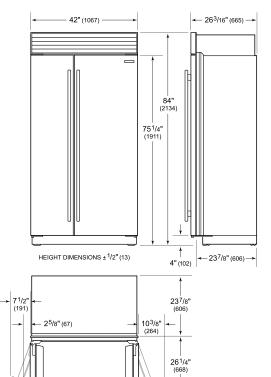
NOTE: Dimensions in parenthesis are in millimeters unless otherwise specified

INTERIOR VIEW

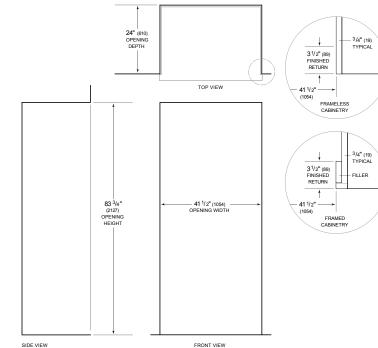


This illustration is intended for interior reference only and may not represent the exterior of the model being specified.

DIMENSIONS



STANDARD INSTALLATION



SIDE VIEW

NOTE: 31/2* (89) finished returns will be visible and should be finished to match cabinetry Shaded line represents profile of unit.