

#### BI-30U/S





#### **FEATURES**

Monitor and control remotely with Wi-Fi connectivity

Preserves refrigerated foods with cool, moist air and frozen foods with frigid, dry air

Fight spoilage and odors with a NASA-inspired air purification system

Locks in cold air to ensure freshness with magnetic door seals

Keeps produce fresher with high-humidity, sealed crisper and deli drawers

Controls temperature within one degree of setpoint

Filters ice, removing contaminants, chlorine taste, and odor

Yields ice automatically and "max ice" for additional production

Ensures excellent visibility with bright lights

Refer to freshness cards for tips on food preservation, use, and care

#### **ACCESSORIES**

Air Purification Cartridge

**Dual Installation Kit** 

Egg Container

Pro Handle

Pro Handle

Stainless Steel Kickplate

Stainless Steel Side Panel

Tubular Handle

Tubular Handle

White Side Panel

Accessories are available through an authorized dealer. For local dealer information, visit <a href="mailto:subzero-wolf.com/locator">subzero-wolf.com/locator</a>.



#### **HANDLE OPTIONS**



# PRODUCT DETAILS

# REFRIGERATOR

- · LED refrigerator and freezer lights
- 4 glass refrigerator shelves (3 adjustable; 1 stationary)
- · 1 high-humidity crisper drawer with adjustable dividers
- · 1 deli drawer with adjustable dividers
- 3 door bins (2 adjustable; 1 stationary)
- · 1 adjustable dairy compartment

#### **FREEZER**

- · Full-extension roll-out freezer drawer
- · Automatic ice maker with removable ice container



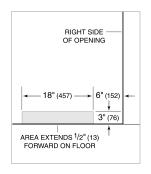
#### **PRODUCT SPECIFICATIONS**

Model	BI-30U/S
Dimensions	30"W x 84"H x 24"D
Refrigerator Capacity	12.9 cu. ft.
Freezer Capacity	4.1 cu. ft.
Electrical Supply	115 VAC, 60 Hz
Electrical Service	15 amp dedicated circuit
Plumbing Supply	1/4" OD copper, braided stainless steel or PEX tubing
Plumbing Pressure	35–120 psi
Receptacle	3-prong grounding-type

#### **ELECTRICAL**

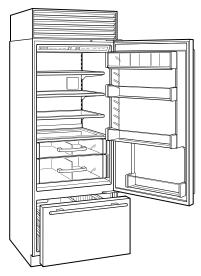
# 7" (178) E 6" (152) 75<sup>1</sup>/2" (1918) FROM FLOOR RIGHT SIDE OF OPENING

#### **PLUMBING**



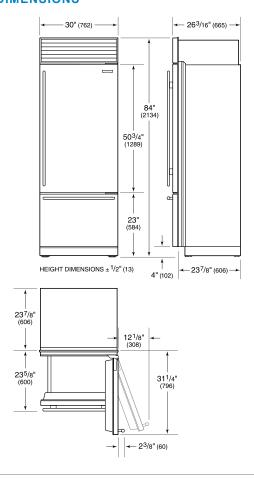
NOTE: Dimensions in parenthesis are in millimeters unless otherwise specified

## **INTERIOR VIEW**

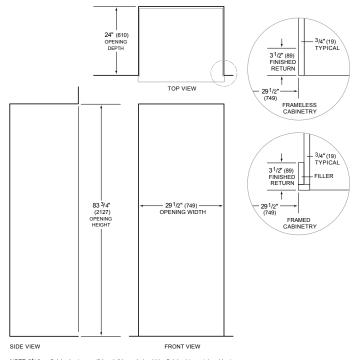


This illustration is intended for interior reference only and may not represent the exterior of the model being specified.

#### **DIMENSIONS**



## STANDARD INSTALLATION



NOTE:  $3^1/2^n$  (89) finished returns will be visible and should be finished to match cabinetry Shaded line represents profile of unit.