NX58M6650WS

SAMSUNG

Samsung True Convection Freestanding Gas Range 5.8 cu. ft. Capacity



Available Colours



Stainless Steel (shown)

Signature Features

Steam Reheat

• Maintains your food's original flavour, texture and moisture.

Blue LED Illuminated Knobs

• Visually lets you know if your cooktop is on from a distance.

20K BTU Dual-Power Burner

• Two independent heating elements with power ranging from high heat to a true simmer.



Steam Reheat



Blue LED Illuminated Knobs

Features

- Steam Reheat
- Blue LED Illuminated Knobs
- Powerful, Flexible Cooktop –
 5 Gas Burners
 - Right Front: 20K BTU Dual Ring
- Left Front: 15K BTU- Right Rear: 5K BTU- Left Rear: 9.5K BTU- Centre: 10K BTU (Oval)

- True Convection Oven
- Large Oven Capacity 5.8 cu. ft.
- Touch Controls
- Wi-Fi Connectivity
- Griddle and Wok Grate
- Wide View Window
- Cast Iron 3-Piece Grates
- Warming Drawer

Convenience

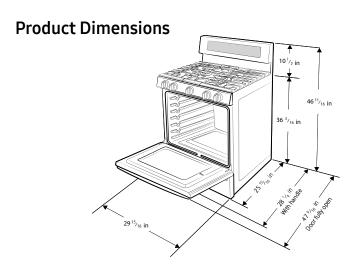
- Self-Clean
- 3 Easy Cook Presets
- 3 Chrome Oven Racks, including 1 Split Rack
- Auto Oven Light
- Proofing
- Sabbath Mode
- Kitchen Timer
- Delay Start
- Auto Shut-Off Option
- Child Safety Lock

NX58M6650WS

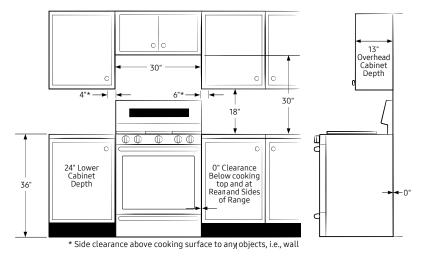
SAMSUNG

Samsung True Convection Freestanding Gas Range

5.8 cu. ft. Capacity

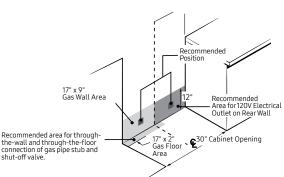


Installing Your Range



IMPORTANT: Consult with Installation Manual for detailed instructions before installing. All ranges must be installed with the Anti-Tip device that is included.

Recommended Locations for Gas Piping and Electrical Outlets



Total Power

59.5K BTU

Power Source

120V/60Hz/20A

Black Enamel 5-Burner Cooktop

• Right Front: 20K BTU Left Front: 15K BTU • Right Rear: 5K BTU Left Rear: 9.5K BTU • Centre (Oval): 10K BTU

Oven: 5.8 cu. ft. Capacity

• Bake: 175°F-550°F

• Convection Bake: 175°F-550°F

• Bake Burner: 18K BTU • Broil Burner: 13.5K BTU

• Variable Broil: Low/Hi (375°F-480°F)

Convection Roast: 175°F–550°F

 Proofing • Sabbath Mode

Warming Drawer

Capacity: 0.7 cu. ft.

Warrantv

One (1) Year All Parts and Labour

Product Dimensions & Weight (WxHxD)

Actual Oven Dimensions:

25" x 19" x 21 1/8"

Outside Net Dimensions:

 $29^{15}/_{16}$ " x $46^{5}/_{8}$ " x $25^{15}/_{16}$ "

Weight: 218 lbs.

Shipping Dimensions & Weight (WxHxD)

Dimensions:

 $33^{1}/_{16}$ " x $50^{5}/_{8}$ " x $30^{5}/_{16}$ "

Weight: 247 lbs.

Colour Model #

Stainless Steel NX58M6650WS