24" Built-In Glide-Out Range Hood





Signature Features

Glide Out Hood

The glide out hood extends during use, and neatly tucks away when not needed.

Two Speed Adjustments

Provides power level options to suit your cooking style.

LED Lighting Strip

LED lights illuminate the cooktop, increase visibility, and are more energy efficient.

General Properties

- · Slide-Out Hood Powder Coating Dark Gray
- · Duct Mode
- Stainless Steel Handle (Can be replaced with matching cabinetry)
- Rocker Switch Light Switch on Right Side,
 Fan Switch on Left Side
- 2 x Rectangle LED Lights with Smog Cover -Color Temp: 3,200K
- 2 x Honeycomb Filters
- · 6" Metallic Outer Adapter



Features

- 2 x Speed Adjustment
- · AC Capacitor Motor
- · Motor Power: 130 W
- Total Power: 132 W
- 300 CFM / 65 dBa
- 6" Metallic Outer Adapter

Handle Replacement Dimensions

- Width: 23^{9/16}" (598mm)
- Height: 1^{9/16}" (40mm)

Technical Specifications

Product Dimensions (W/H/D)

- 23^{9/16}" / 8^{5/16}" / 11 ^{1/16}"
- 598mm / 211mm / 281mm

Cut Out Dimensions (W/H/D)

- min. 23^{5/8}"-max. 24" / 8^{3/4}" / min. 12"
- min. 600- max. 610mm / 222mm / 305mm

Weight

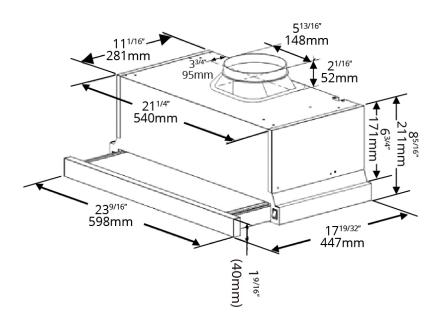
- Net Weight 7.1kg (15 lbs.)
- Gross Weight 8.2kg (18 lbs.)

Electrical Requirements

- 120 V / 60 Hz
- · Supplied with a Canadian plug and 1m long cord.

Specifications





Technical Specifications

Product Dimensions (W/H/D)

- 23^{9/16}" / 8^{5/16}" / 11 ^{1/16}"
- 598mm / 211mm / 281mm

Cut Out Dimensions (W/H/D)

- min. 23^{5/8}"-max. 24" / 8^{3/4}" / min. 12"
- min. 600- max. 610mm / 222mm / 305mm

Weight

- Net Weight 7.1kg (15 lbs.)
- Gross Weight 8.2kg (18 lbs.)

Electrical Requirements

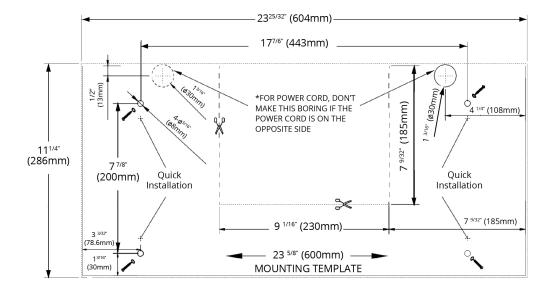
- 120 V / 60 Hz
- Supplied with a Canadian plug and 1m long cord.

Adapter

• 6" Metallic Outer Adapter (Installed with hood).

Handle Replacement Dimensions

- Width: 23^{9/16}" (598mm)
- Height: 19/16" (40mm)

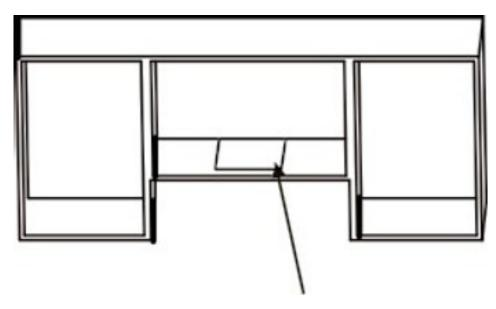


Specifications

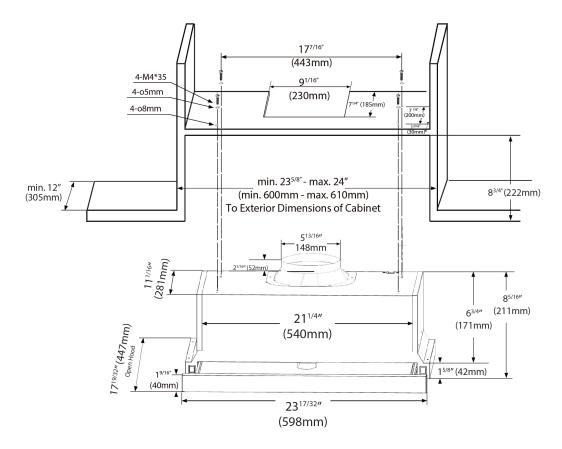


Cabinet Preparation for Hood Support

- The range hood should be mounted at a minimum distance of 24" from an electric or induction cooktop, and a minimum distance of 30" above a gas cooktop for safety and optimum performance.
- To install the hood with a duct, you will need to provide a hole for the duct.
- Please use the template provided to correctly place the hole.



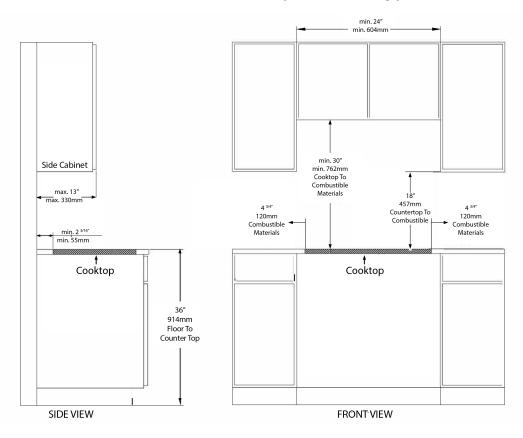
• Use the diagram below for correct placement of ductwork and electrical cut-out in cabinets.



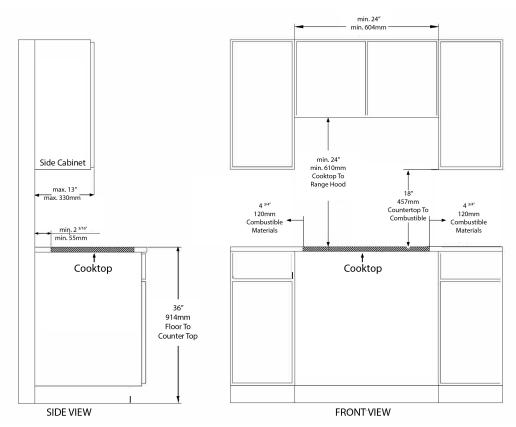
Specifications




Recommended Cabinet Minimum Clearance (Gas Cooktop)



Recommended Cabinet Minimum Clearance (Electric & Induction Cooktops)



Download User Manual



WARRANTY INFORMATION

Porter & Charles Appliances are designed and manufactured to the highest standards. Each appliance is covered by a comprehensive 2-year parts and labour warranty. Refer to product warranty policy for complete terms and conditions.

FOR PARTS & SERVICE

Euro-Parts & Service 39822 Belgrave Road, Belgrave, ON. NOG 1E0 1 866 722 2262 www.euro-parts.ca • parts@euro-parts.ca • service@euro-parts.ca

Porter & Charles appliances are imported and distributed in North America by Euro-Line Appliances Inc. For more information, please visit one of our showrooms or www.ela.ca / www.elawest.ca

EURO-LINE APPLIANCES INC.

871 Cranberry Court, Oakville, ON L6L 6J7 Canada 905 829 3980 1 800 421 6332 info@ela.ca

EURO-LINE APPLIANCES INC.

101-1014 Homer Street, Vancouver, BC V6B 2W9, Canada 604 235 3980 1 855 ELA WEST (352 9378) info@elawest.ca