# SOPS60EL

# 24" Built-In Multifunction Oven 60cm High





## **Signature Features**

#### **Large Capacity**

Prepare multiple dishes, including vegetables, pastries, or casseroles with a large capacity of 3.2 cubic feet. Or easily cook large meals, like a big roast or holiday turkey.

#### **Save Time with Convection**

A third element with a fan saves you time by cooking fast and more evenly. Perfect for baking and roasting.

#### **LCD Touch Control**

Intuitively control your oven's functions and settings and enjoy a user-friendly and more instinctive way to cook with the LCD touch display.





## **General Properties**

- · Stainless Steel
- 92L 3.2 cu. ft. Capacity
- · Electric Multifunction

#### **Features**

- 9 Cooking Functions Including True Fan Convection Cooking
- Heat-activated catalytic liners for a continuous clean
- LCD touch display with electronic temperature control
- 9 cooking functions including True Fan convection
- · Inclined ceiling light
- Hot air cooking technology giving perfect & even cooking
- Double glazed door
- · Cooling fan
- · Residual heat indicator

### **Oven Functions**

- Defrost / Food Warmer
- Pizza Mode
- Low Bake
- Fan Assist
- · High Bake
- · Fan Forced Convection
- Fan Grill
- · Full Grill & Half Grill
- · Conventional Cooking
- · Self Clean

## **Dimensions**

#### Front Dimensions (W/H/D)

- $\bullet$  23<sup>5/8"</sup> / 24<sup>3/16"</sup> / 21<sup>7/8"</sup>
- 600mm / 615mm / 555mm

## Cabinet Dimensions (W/H/D)

- $\bullet$  22<sup>7/16"</sup> / 24<sup>3/16"</sup> / 22<sup>1/4"</sup>
- 570mm / 614mm / 565mm

## **Electrical Requirements**

#### Condominium

- 208 V / 60 Hz / 20 Amp / 2780 W
- Supplied with a 5' long electrical cable and must be hardwired.

#### Home

- 240 V / 60 Hz / 20 Amp / 3660 W
- Supplied with a 5' long electrical cable and must be hardwired.

#### **Accessories**

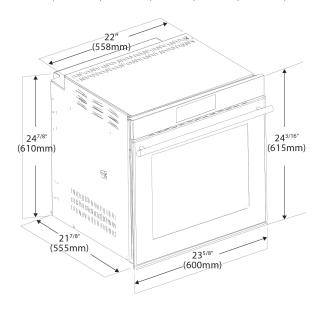
- Grill/roasting pan
- · Reversible grill insert
- Full extension telescopic rails (1 pair)
- Bottom Vent Grill (7427640) available.

# SOPS60EL

## **Specifications**

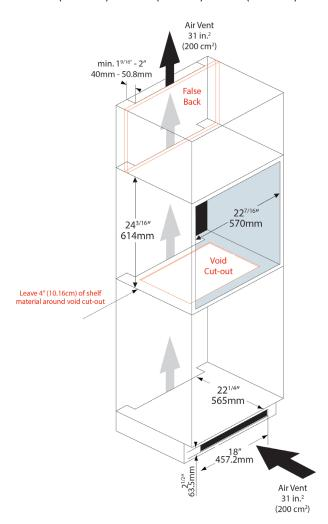
## Front Dimensions (W/H/D)

23<sup>5/8"</sup> (600mm) / 24<sup>3/16"</sup> (615mm) / 21<sup>7/8"</sup> (555mm)



## Cabinet Dimensions (W/H/D)

• 22<sup>7/16</sup>" (570mm) / 24<sup>3/16</sup>" (614mm) / 22<sup>1/4</sup>" (565mm)





## **Electrical Requirements**

#### Condominium

• 208 V / 60 Hz / 20 Amp / 2780 W

#### Home

• 240 V / 60 Hz / 20 Amp / 3660 W

#### \*IMPORTANT\*

- P&C Ovens are supplied with a 5' long electrical cable and must be hardwired
- P&C Ovens operate using the following wires:
- RED & BLACK: Live Wires
- GREEN: Ground
- The Neutral (White) wire is not required for the electrical installation.

#### **\*VOID CUT OUT**

- If the oven is mounted in a tall or semi-tall cabinet, there
  must be a minimum gap of 1 9/16" (4cm) cut out of the shelf
  and behind the upper cabinet to allow air to flow freely.
- A void must be cut out in the shelf of the cabinet. Leave 4" of shelf material around the void.
- Additional support must be added to the shelf with the void.
   The support must be able to withstand the oven weight.
- If insufficient airflow is not provided, the life span of the appliance will be shortened.
- · Cut out in the toe kick is required for adequate airflow.
- · Bottom vent grill (7427640) available

### **FALSE BACKS**

 Install false backs for storage spaces. This will prevent contents from falling through the vent space. In addition, warm air will not interfere with store contents.

# SOPS60EL

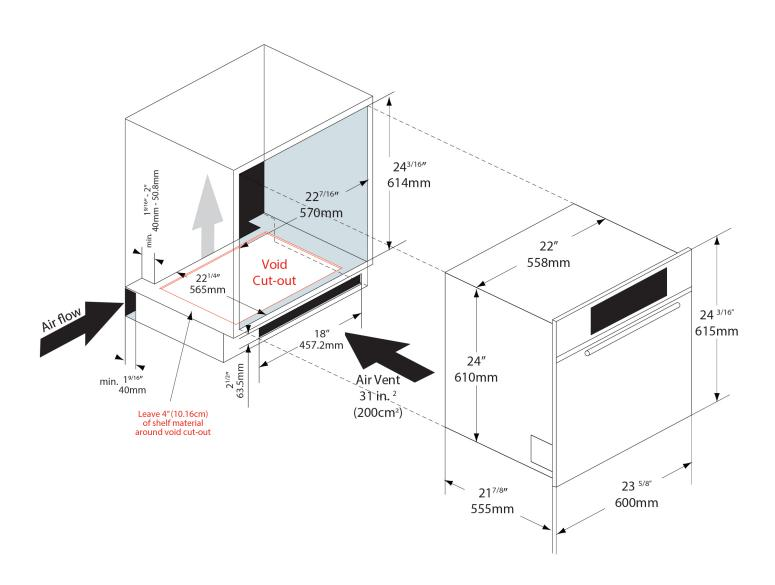
## **Specifications**




## **Reccommended Under Counter Dimensions**

## **Air Flow Requirements**

- If the oven is being placed under the counter, there must be a minimum gap of 1 9/16" (4cm) cut out of the shelf behind the oven to allow air to flow freely.
- · A void must be cut out in the shelf of the cabinet. Leave 4" of shelf material around the void.
- · Additional support must be added to the shelf with the void. The support must be able to withstand the oven weight.
- If insufficient airflow is provided, the life span of the appliance will be shortened.
- Cut out in the toe kick is required Bottom vent grill (7427640) available model.



• Download - User Manual



#### WARRANTY INFORMATION

Porter & Charles Appliances are designed and manufactured to the highest standards. Each appliance is covered by a comprehensive 2-year parts and labour warranty. Refer to product warranty policy for complete terms and conditions.

## **FOR PARTS & SERVICE**

Euro-Parts & Service 39822 Belgrave Road, Belgrave, ON. NOG 1E0 1 866 722 2262 www.euro-parts.ca • parts@euro-parts.ca • service@euro-parts.ca

Porter & Charles appliances are imported and distributed in North America by Euro-Line Appliances Inc. For more information, please visit one of our showrooms or www.ela.ca / www.elawest.ca

## EURO-LINE APPLIANCES INC.

871 Cranberry Court, Oakville, ON L6L 6J7 Canada 905 829 3980 1 800 421 6332 info@ela.ca

## EURO-LINE APPLIANCES INC.

101-1014 Homer Street, Vancouver, BC V6B 2W9, Canada 604 235 3980 1 855 ELA WEST (352 9378) info@elawest.ca