# CG90WOK-F

# 36" Stainless Steel Built-In Gas Cooktop





# **Signature Features**

# **Stainless-Steel Ergonomic Controls**

Perfect results are within reach with stainless-steel up-front controls for a premium look and feel.

## **Continuous Cast Iron Support Grates**

Let's you slide pots easily from one burner to another.

# **Wok Ring**

Easily accommodate a wok pan on the Wok ring and also provides other large pans with extra stability, ensuring even distribution while you cook.

# **General Properties**

- Gas Cooktop
- · UltraFlush stainless steel design
- · LPG Conversion Kit Included





Double Wok

**Electronic Ignition** 

### **Features**

- 5 high quality gas burners
- Continuous cast iron support grates
- · Cast iron wok support ring
- Ergonomically placed control knobs
- · Electronic ignition
- · Flame failure safety system
- Shallow depth allows for easy install over drawers or an oven

### **Burner Performance**

- 1x Double Ring Wok Burner
- 17,500 BTU
- 1x Rapid Burner
- 11,500 BTU
- 2 x Semi-Rapid Burner
- 8,000 BTU

### 1 x True Simmer Burner

• 5,000 BTU down to 600 BTU

# **Technical Specifications**

### Cooktop Dimensions (W/H/D)

- 35<sup>1/16</sup>" / 2<sup>3/8</sup>" / 20"
- 890mm / 60mm / 508mm

### Cut Out Dimensions (W/H/D)

- 33<sup>7/8</sup>" / min. 2<sup>1/2</sup>" / 18<sup>7/8</sup>"
- 860mm / min. 63mm / 480mm

# **Electrical Requirements**

- 115 volt, 60Hz, 15 amp
- Supplied with 5ft electrical cord and plug

# CG90WOK-F

# **Specifications**

# **Product Dimensions (W/H/D)**

Width: 35<sup>1/16"</sup> (890mm)
Height: 2<sup>3/8"</sup> (60mm)

• Depth: 20" (508mm)

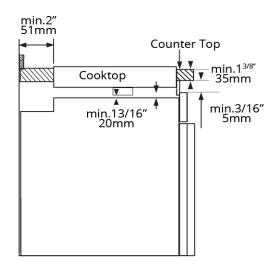
# **Cut Out Dimensions (W/H/D)**

Width: 33<sup>7/8"</sup> (860mm)
Height: min. 2<sup>1/2"</sup> (63mm)
Depth: 18<sup>7/8"</sup> (480mm)

# 35<sup>1/16</sup>" 20" 508mm 508mm 2<sup>3/8</sup>" 60mm 18<sup>7/8</sup>" 33<sup>7/8</sup>" 480mm 860mm

## Side View

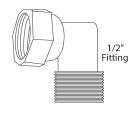
- There must be a minimum of 20mm (13/16") of space left between the bottom of the cooktop and the oven to allow air to flow.
- There must be a minimum of 5mm (3/16") of space left between the counter top and the door panel of a built-in oven / drawer.
- If insufficient air flow is provided, the life of the appliance will be shortened.



# **Gas Hookup Fittings**

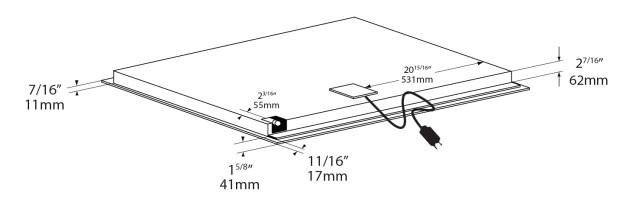
120mm

 P&C gas cooktops requires a 1/2" gas inlet and outlet fittings.





# **Underneath View**



T 10mm

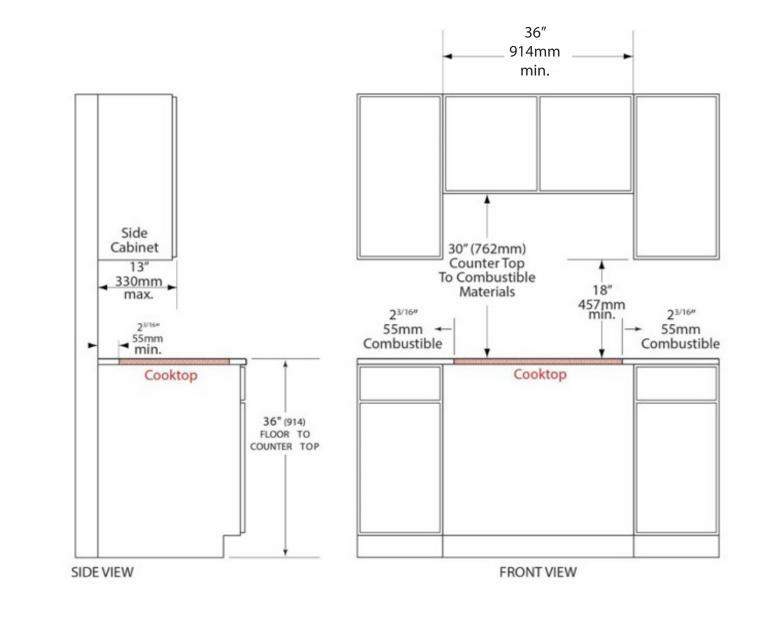


# CG90WOK-F


# Specifications







Download User Manual



### WARRANTY INFORMATION

Porter & Charles Appliances are designed and manufactured to the highest standards. Each appliance is covered by a comprehensive 2-year parts and labour warranty. Refer to product warranty policy for complete terms and conditions.

## **FOR PARTS & SERVICE**

Euro-Parts & Service 39822 Belgrave Road, Belgrave, ON. NOG 1E0 1 866 722 2262 www.euro-parts.ca • parts@euro-parts.ca • service@euro-parts.ca

Porter & Charles appliances are imported and distributed in North America by Euro-Line Appliances Inc. For more information, please visit one of our showrooms or www.ela.ca / www.elawest.ca

# EURO-LINE APPLIANCES INC.

871 Cranberry Court, Oakville, ON L6L 6J7 Canada 905 829 3980 1 800 421 6332 info@ela.ca

# EURO-LINE APPLIANCES INC.

101-1014 Homer Street, Vancouver, BC V6B 2W9, Canada 604 235 3980 1 855 ELA WEST (352 9378) info@elawest.ca