

15" Marvel Professional Clear Ice Machine with Tri-Color Illuminice[™] Lighting

Model # MP15CP

Performance

- The quietest ice machine you can buy
- Energy-saving options conserve water and energy
- Engineered to consistently produce pure, clear ice with unrivaled clarity, immediate cooling and slower melt
- Its uniform size and compact density prove to be the optimal shape to provide faster cooling, while taking up less space in your glass
- Produces up to 39 pounds of clear ice daily, the equivalent of nearly eight convenience-store bags of ice
- Streamlined componentry and single-connection water fitting for simple installation

Storage Capabilities

- Large-capacity bin stores 35 pounds of clear ice, while preserving quality and assuring fresh ice production
- Ice scoop included
- Easy-to-clean, hygienic interior surface

Touchpad Controls


- Marvel Intuit[™] Integrated Controls feature all-new settings for ultimate programmability
- Eco Ice[™] mode moderates ice production to conservative usage, saving 25% water (91 gallons monthly) and 25% energy (\$45 annually)**
- Delay Start/Vacation option automatically postpones operation by 1/4/6/8 (hour or day) intervals, preventing wasteful water and energy use
- Audible alerts and programmed cleaning reminders

Aesthetics

- Illuminice™ feature projects waterproof LED light through clear ice for a dazzling illumination effect
- At the touch of a button, change the interior light color to sapphire blue, amber glow, or arctic white
- Two-stage theater-style lighting offers full or half illumination
- Midnight black interior and the first-ever glass door option add drama to the ice presentation, perfect for entertaining
- Soft-close integrated hinge provides a seamless zero clearance installation and a smooth, gentle close
- Finish options: stainless steel (solid or glass door) or overlay (panel ready)*

Additional Convenience

- Includes factory installed drain pump
- Close Door Assist System[™] prevents energy loss by automatically drawing door to a gentle close
- Stainless steel toe kick adjustable to 4" with leveling legs
- 3-year parts and labor warranty, 5-year sealed system parts warranty



Ordering Options

Solid Stainless Steel Door, Integrated Right Hinge, Professional Handle	MP15CPS3RS
Solid Stainless Steel Door, Integrated Left Hinge, Professional Handle	MP15CPS3LS
Stainless Steel Frame Glass Door, Integrated Right Hinge, Professional Handle	MP15CPG3RS
Stainless Steel Frame Glass Door, Integrated Left Hinge, Professional Handle	MP15CPG3LS
Panel-Ready Solid Overlay Door, Integrated Right Hinge (Handle Not Included)*	MP15CPP3RP
Panel-Ready Solid Overlay Door, Integrated Left Hinge (Handle Not Included)*	MP15CPP3LP

*Easy installation! No panel kit required. Consult your cabinet maker for overlay panel and handle options.



Finish Options





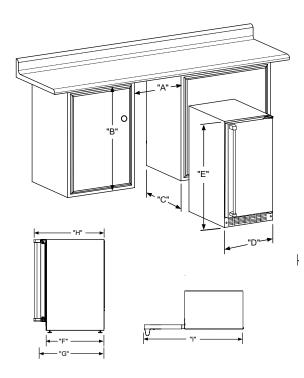


Stainless Steel Frame

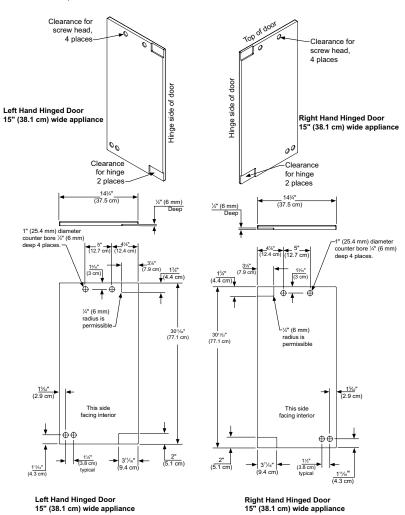
Solid Stainless Steel

Solid Overlay (Panel Ready)*

**Based on national average of \$0.12 kWh at 100% operation Note: Ice production rate optimal when ambient air and water temperature is at or below 72° F. marvelrefrigeration.com | 800.223.3900



Panel Overlay Dimensions



Right Hand Hinged Door 15" (38.1 cm) wide appliance

Rough-In Dimensions

A. Rough-In Width	15"
B. Rough-In Height	34" to 35"
C. Rough-In Depth	24"

Product Dimensions

D. Width	14	7/8"
E. Height	33 3/4" to 34 3/4"	
F. Cabinet Depth	21 1/2"	
G. Depth to Front of Door	Solid Door	23 23/32"
	Overlay Door	22 7/8" Without Handle
H. Depth to Handle	26 3/8" (Stainless Steel)	
I. Depth with door at 90°	Solid Door	38 7/8"
	Overlay Door	38 5/8"

Product Features

Interior Cabinet Finish	Black	
Capacity	Up to 35 lbs of clear ice	
Shelving System	NA	
Shelf Fronts	NA	
Other Storage	Ice Bin	
Interior Lighting	Tri-Color Illuminice™ LED Lighting	
Toe Grill Finish	Stainless Steel	
Hinge	Soft Close Integrated Hinge	
Handle	Professional (Panel Overlay Does Not Include Handle)	
Control Type	Intuit™	
Temperature Range	NA	
Lock	No	
Electrical Requirements	115V / 60Hz / 15A	
Length of Power Cord	6'	
Shipping Weight	127 lbs	
Finishes	Stainless Steel, Overlay	
Vacation Mode	Yes	
Agency Approvals	CSA	

For comprehensive installation instructions, please visit www.marvelrefrigeration.com to access the owner's guide.