
# Fresh Living Tip

If you enjoy having a wide variety of beverages at hand, this model is perfect for you. The upper zone stores as many as 112 12-oz cans or 64 longneck bottles. And the lower zone holds 16 wine bottles on two smooth-glide wine racks.

# **FINISH OPTIONS**



# 24" Marvel Dual Zone Wine and Beverage Center

MLBD224

# Storage Adaptability

- 5.0 total cu. ft.
- 2.69 cu. ft. upper zone can hold (112) 12-oz cans, (64) longneck bottles or an additional 6 wine bottles
- 3-in-1 Split Convertible Shelf converts to 3 or 6-bottle wine rack
- 2.3 cu. ft. lower zone stores 16 bottles of wine on (2) 8-bottle smoothglide wine racks
- 3/4 extension smooth-glide ball-bearing wine rack system
- Heavy-gauge wire wine racks safely cradle each wine bottle and prevent jarring
- Vibration Neutralization System protects wine from agitation, allowing it to come to full maturation

# **Cooling Performance**

- Two independently controlled temperature zones offer dual options for wine and beverage storage
- Dynamic cooling technology delivers rapid cool down, frost-free operation and precise temperature stability
- Proprietary shelving design allows for cool air to circulate throughout each compartment for temperature consistency from top to bottom
- Thermal-efficient cabinet insulates cooling environment and conserves energy while maximizing capacity
- Argon-filled, UV-resistant tinted dual pane glass door protects contents from damaging ultraviolet light and helps conserve energy
- Sound-buffering design

#### **Convenient Controls**

- Multifunction controls allow you to select a precise temperature for each zone
- Features easy-to-use settings and options

#### Warranty

1-year parts and labor warranty and 5-year sealed system parts warranty



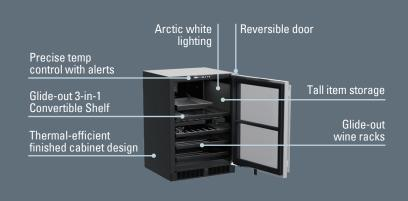
The upper zone features a glide-out 3-in-1 Convertible Shelf that can store food and beverages or convert to additional wine rack. The lower zone creates the ideal preservation environment for wine and glide-out shelving brings your collection to you without jarring bottles.

#### Fit & Finish

- Elegant midnight black interior and arctic white LED interior lighting
- Solid black shelf fronts
- Reversible door allows for right or left swing for adaptable installation
- Black toe kick adjustable to 4" with leveling legs

DOOR STYLE	MODEL NUMBER
Stainless Steel Frame Glass	MLBD224-SG01A
Panel Ready Frame Glass	MLBD224-IG01A
Solid Panel Ready	MLBD224-IS01A
Solid Stainless Steel	MLBD224-SS01A



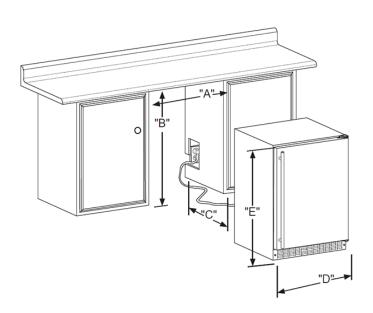


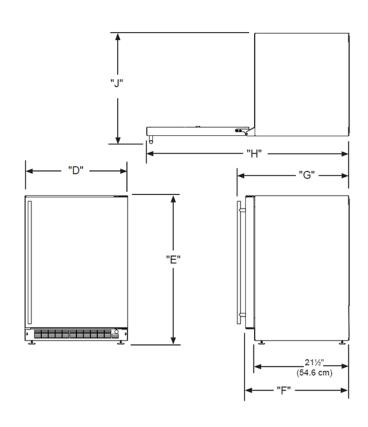
H: 33 3/4" W: 23 7/8" D: 25 21/32" (with handle)











Rough In Dimensions*					
"A"	"B"	"C"			
24"	34-1/4" to 35-1/4"	24"			
(61 CM)	(87 CM to 89.5 CM)	(61 CM)			

Cabinet Dimensions*										
	"D"	"E"	"F"	"G"	"H"	"J"				
	23-7/8"	33-5/8" TO 34-5/8"	23-5/8"*	25-21/32"*	47-3/4"*	26-1/2"*				
	(60.7 CM)	(85.4 CM TO 87.9 CM)	(60 CM)	(65.2 CM)	(146.6 CM)	(67.3 CM)				

<sup>\*</sup>Stainless steel model dimensions only. For panel-ready models, see the owner's guide online at marvelrefrigeration.com.

Cabinat Dimanaiana\*

Capacity5.0 CU. FT.Control TypeElectronicSabbath ModeYes

**Temperature Range** Upper Zone: 33°F to 45°F, Lower Zone: 38°F to 65°F **Handle Style** Slim (handle not included on panel-ready models)

Hinge Type Reversible Interior Lighting White LED

**Shelving System** Smooth Ball-Bearing Glides, Cantilevered (Upper Shelf Only)

Toe Grille Finish Black

**Lock** No

Electrical Requirements 115V / 60 Hz / 15A

Cord Length 6 FT.

**Shipping Dimensions** 28" W x 31" D x 37" H

Shipping Weight160 LBSAgency ApprovalULRefrigerant TypeR600a

For comprehensive installation instructions, including panel overlay details, please visit marvelrefrigeration.com to access the owner's guide.

