Diagrams

€24"

Unit Dimensions

B. 69-11/16" (1770 mm)

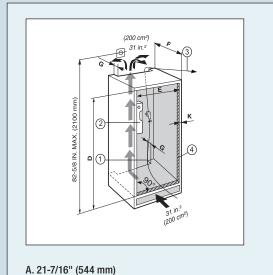
Ventilation Requirements

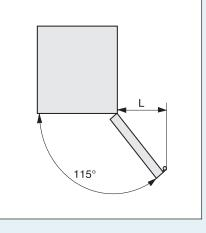
D. 69-3/4" - 70-3/8" (1772 - 1788 mm)

E. min. 22" (560 mm) max. 22-3/4" (578 mm)

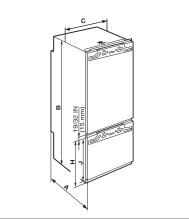
F. min. 21 5/8", rec. 22" (min. 550 mm, rec. 560 mm)

C. 22" (559 mm)





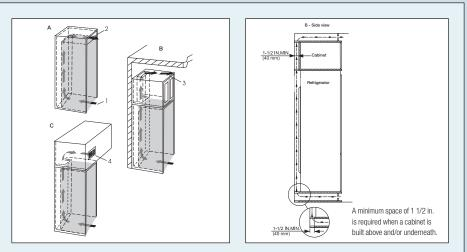
G. 21-5/8" (550 mm) H. 1-5/8" (40 mm) J. 27-3/8" (695 mm) K. 24-3/4" (629 mm) L. max. 3/4" (19 mm) M. 9-21/32" (245 mm)



① Power cord
② Level
③ Fish line for power cord
④ 3" of the cabinet needs to be finished as it can be seen when the door is open.

In the case of Side-by-Side installation, two appliances next to one another, build the appliances into separate kitchen units.

Kitchen Cabinet Base Grille



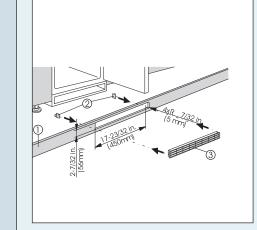
This is a fully integrated refrigerator-freezer which means that it is fully enclosed by a kitchen cabinet. This type of cabinet must be carefully constructed using the correct dimensions and it must provide suitable ventilation to ensure proper appliance operation.

NOTICE

If the following ventilation dimensions are not observed the compressor will be damaged.

Kitchen Cabinet Airflow

- The following ventilation dimensions must be observed: There must be a ventilation space at least 31 in.² (200 cm²) at the airflow inlet (1) and at the airflow outlet (2).
- The top ventilation space can be directed in one of the following ways:
- A) Directly over the appliance (2) with either an optional factory air vent or custom made one.
- B) Above the cabinet and below the ceiling (3).
- C) Through a vent installed in a soffit (4).
- A minimum space of 1 1/2" (38mm) is required when a cabinet is built above and/or underneath.



Ventilation through the cabinet base at the bottom can be achieved by installing the provided ventilation grille (3) or via a ventilation opening of at least 31 in.² (200 cm²).

When using the provided ventilation grille (3), please proceed as follows:

- In the cabinet base, cut out a ventilation opening that is 17-23/32 in. (450 mm) in width and 2-7/32 in. (56 mm) in height.
- Insert ventilation (3) grille into the cabinet base cut-out (1).From the back side, slide the snap-fits (2) into the grille
- until the hooks make contact with the cabinet base. - Completely mount cabinet base (with ventilation grille and
- snap-fits) to kitchen cabinet.



Liebherr HC 1030 Fully Integrated/Seamless





Fully Integrated/Seamless

The **HC 1030** blends in beautifully with any kitchen cabinetry, providing diverse design options to fit your dream kitchen. Liebherr's door-on-door technology allows for custom paneling to be affixed directly onto the appliance door, ensuring that the cabinet and the refrigerator door open as one, allowing for additional design options and easy installation. You can match the refrigerator panel dimensions to cabinetry of 80" or 84" high for additional storage space over the refrigerator.

The HC 1030 includes a BioCool drawer which regulates humidity via a slider control to help keep fruits and vegetables fresher for longer.

Fully Integrated/Seamless

Energy consumption
in 365 days kWh
Estimated Yearly Energy Cost in US \$
Capacity
Total capacity cu.ft. (I)
Refrigerator comp. cu.ft. (I)
NoFrost Freezer comp. cu.ft. (I)
Shipping weight lbs. (kg)
Climate rating
Sound rating dB(A)
Door hinges
Outside dimensions
in inches (cm) H/W/D
Cut out dimensions
in inches (cm) H /W/D
Energy supply
Voltage V/Hz



HC 1030 Bio Cool No Frost Comfort

395
47*
9.4 (267)
7.0 (199)
2.4 (68)
155.2 (70.4)
SN-T
38**
right, reversible
69 11/16"+11/16"/22"/21 7/16" (177+1.6/55.9/54.4)
69-3/4"-70-3/8"/max. 22-3/4"/min. 21-21/32" (177.2-178.8/max. 57.8/max. 55)
115/60

Duo Cooling

24"

Features

GERMAN ENGINEERING

German Engineering: Our superior products offer premium quality, cutting edge design and innovative features that fit your busy lifestyle. Exclusive components and materials, along with the latest production processes, ensure energy efficiency and performance for years to come.



Energy Star: Liebherr refrigerators help produce less energy waste and greenhouse gas emissions with the goal of having the least damaging effect on the environment, while offering solutions that help consumers conserve energy.



SuperCool/SuperFrost: Simply quick chill and/or freeze fresh groceries to preserve optimum freshness and seal in flavors, textures as well as maintain essential vitamins and minerals.



SuperQuiet operation.



Precision Electronics: The precise electronic controls have a digital temperature display and are easy to use, via either a touch screen interface or electronic keys depending on the model.



24"



DuoCooling: The dual refrigeration system creates optimal conditions in both the refrigerator and freezer which lengthens the shelf life of food items for a healthier lifestyle. This technology also preserves the flavor and texture of foods since there is no transfer of unwanted air. moisture or food aroma between the two compartments.

SuperQuiet: Noise is kept to a minimum with virtually silent, speed controlled compressors and a low-noise cooling circuit; while also ensuring exact performance, energy efficiency and

GlassLine: The elegant yet tough GlassLine shelves are scratch resistant and easy to clean as well as dishwasher safe. The space-saving shelves are designed for organization and are completely adjustable to suit your needs and the contents of the refrigerator. Additionally, the lighting shines through for a brighter interior.



BioCool: BioCool regulates humidity to keep fruits and vegetables fresher for longer. The drawer extends smoothly on either a roller system or on premium-quality telescopic rails, both of which guarantee ease-of-use and allow convenient access for a perfect view of stored products. Humidity is regulated via slider control.

FrostSafe Drawers: The removable FrostSafe Drawers create flexible storage space that can easily expand to accommodate larger items. Advantageously, this spacious and practical transparent drawer system helps you fit more as well as maintain temperature by keeping cold air from escaping when the door is open.