

24-INCH MICROWAVE-IN-A-DRAWER

DMR24M97 7W



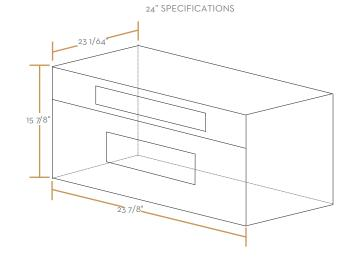
AVAILABLE MODELS

DMR24M977WS 24" Stainless Steel, Contemporary Style Badge
DMR24M977WM 24" Graphite Stainless, Contemporary Style Badge

24" SPECIFICATIONS:	
WIDTH	23 7/8"
HEIGHT	15 7/8"
DEPTH	23 1/64"
CAPACITY	1.2 FT ³
POWER	950W
ACCESSORIES	
FLUSH INSTALLATION KIT (GRAPHITE STAINLESS)	ADMRF24M
FLUSH INSTALLATION KIT (STAINLESS STEEL)	ADMRF24S

Shipping Weight: 121 lbs. (all models)

FEATURES & BENEFITS → Drawer Configuration → Automatic Drawer Opening → Control Lock → Beverage Center → Sensor Cooking

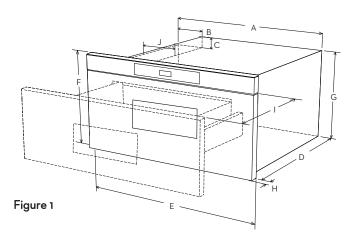




24" STANDARD INSTALLATION DIMENSIONS

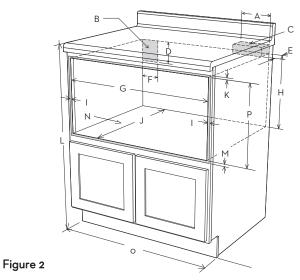
24" DRAWER MEASUREMENTS

Figures 1 and 2 contain many Microwave In-A-Drawer $^{\text{TM}}$ measurements for reference when planning the drawer's location.



- A. 21 5/8"
- B. 4 ¹¹/16" C. 13/4"
- D. 21 7/8"
- E. 237/8"

- F. 15 7/8"
- G. 14 ¹⁹/₃₂"
- H. 19/64" door thickness
- l. 15" auto drawer opening
- J. 4"

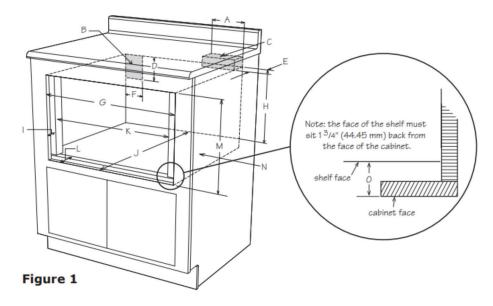


- B. Electrical outlet location
- C. Anti-tip block
- D. 5"
- E. 3 1/2"
- F. 4"
- G. 22 1/8" opening
- H. 14 ¹³/16" to bottom of anti-tip block
- I. Allow 7/8" minimum overlap
- J. 23 1/2" minimum depth
- K. Allow 3/16" minimum overlap
- L. 36" nominal countertop height
- M. Allow 1/8" minimum overlap
- N. Floor must support 100 lbs.
- O. *24" cabinet minimum
- P. 15 9/16" opening
- NOTE: Open Top Cabinet illustrated



24" FLUSH MOUNT INSTALLATION DIMENSIONS

1. Prepare cabinet opening as shown in Figures 1, 2A, 2B, 2C.



- A. 6" (152.40 mm)
- B. Suggested electrical outlet location
- C. Anti-Tip block
- D. 5" (127 mm)
- E. 3 ¹/2" (88.90 mm)
- F. 4" (101.60 mm)
- G. 24 ³/₁₆" (614.35 mm) minimum 24 ¹/₂" (622.3 mm) maximum
- H. 14 13/16" (376.24 mm) to bottom of Anti-Tip block
- I. 1 ¹/16" (26.97 mm)
- J. 23 ¹/2" (596.90 mm) minimum depth
- K. 22 ¹/8" (561.97 mm)
- L. 1 3/4" (44.45 mm)
- M. 16 ⁷/8" (428.62 mm) opening
- N. Floor must support 100 lb (45.4 kg)
- O. 1 3/4" (44.45 mm)

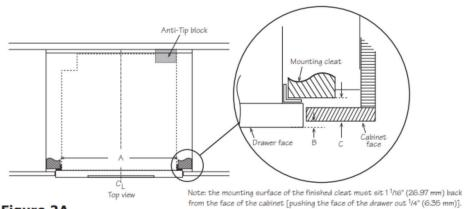


Figure 2A

- A. 22" (558.8 mm) mounting cleat opening width
- B. 1/4" (6.35 mm)
- C. 1 ¹/₁₆" (26.97 mm)