## 24" Induction Cooktop

500 Series - Black NIT5460UC





NIT5460UC Black

The 24" induction cooktop is engineered to perform precisely and is ideal for kitchens with a smaller footprint.

Features /	0 1	<b>7</b>	-6:4-

Induction – faster than gas and electric cooktops. Precise cooking, easy cleaning and more efficient

11" cooking zone for larger pots and pans

17 power levels for each cooking zone

The smooth ceramic glass surface makes cooking and cleaning especially easy.

SpeedBoost® - adds even more power to speed up the cooking process

Element Performance	
Power of Back Left heating element	2,600 W
Power of Back Left heating element (in boost)	3,600 W
Power of Back Right heating element	1,800 W
Power of Back Right heating element (in boost)	3,100 W
Power of Front Right heating element	1,400 W
Power of Front Right heating element (in boost)	2,200 W
Burners with booster	All
Element Size	
Dimension of Back Left heating element	11"
Dimension of Back Right heating element	7"
Dimension of Front Right heating element	6"

Technical Details		
Watts	7,200 W	
Circuit breaker	30 A	
Volts	208-240 V	
Frequency	60 Hz	
Plug type	No Plug	
Power cord length	37"	
Energy source	Electric	
Dimensions & Weight		
Difficusions & Weight		
Overall appliance dimensions (HxWxD)	4 1/8" x 24" x 20 9/16"	
Overall appliance		
Overall appliance dimensions (HxWxD)  Required cutout size	x 20 9/16" 4 1/8" x 22"	
Overall appliance dimensions (HxWxD)  Required cutout size (HxWxD)  Minimum distance from	x 20 9/16" 4 1/8" x 22" x 19 1/4"	
Overall appliance dimensions (HxWxD)  Required cutout size (HxWxD)  Minimum distance from counter front  Minimum distance from	x 20 9/16" 4 1/8" x 22" x 19 1/4" 2 1/4"	



HEZ390220

HEZ390210 8" AutoChef® pan

9" AutoChef® pan



HEZ390230 10" AutoChef® pan



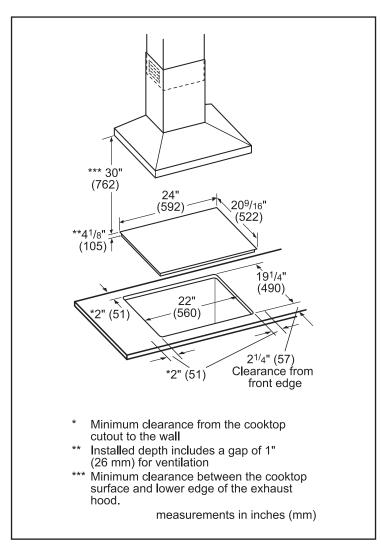
Accessories: To purchase Bosch accessories, cleaners & parts please visit www.bosch-home.com/us/store or call 1-800-944-2904 (Mon to Fri 5 am to 6 pm PST). Sat 6 am to 3 pm PST). Notes: All height, width and depth dimensions are shown in inches. BSH reserves the absolute and unrestricted right to change product materials and specifications, at any time, without notice. Consult the product's installation instructions for final dimensional data and other details prior to making cutout.

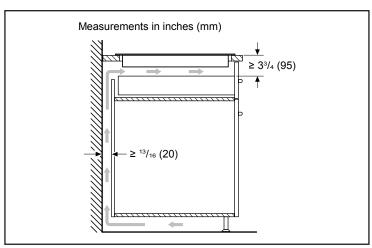
## 24" Induction Cooktop

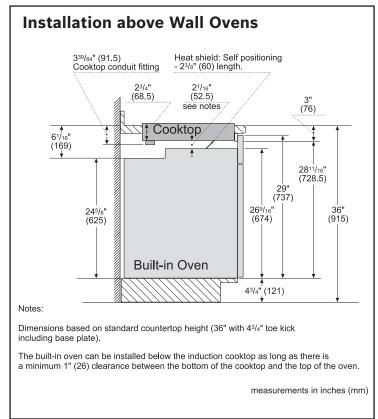
500 Series - Black NIT5460UC

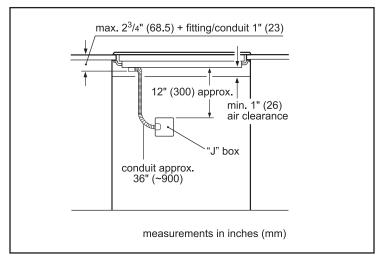


## **Installation Details**









Accessories: To purchase Bosch accessories, cleaners & parts please visit www.bosch-home.com/us/store or call 1-800-944-2904 (Mon to Fri 5 am to 6 pm PST, Sat 6 am to 3 pm PST).

Notes: All height, width and depth dimensions are shown in inches. BSH reserves the absolute and unrestricted right to change product materials and specifications, at any time, without notice. Consult the product's installation instructions for final dimensional data and other details prior to making cutout.

Warranties: Please see Use & Care manual or Bosch website for statement of limited warranty.